

V200 Series 3 ¼" Frame Depth Casement

V200 SERIES CASEMENT

FEATURES

♦ Commercial Framing System

- 3 ¼" main frame
- 0.060" wall thickness of frame, 0.055" wall thickness of sash

♦ Enhanced Design

• Mitered and welded corners

♦ Glazing

- ¾" insulated glass
- SSB Glass

♦ Hardware

• Multi-point locking system with single latch

♦ Screen

 Extruded aluminum screen frame with BetterVue[™] mesh with WaterShed[®] technology

♦ Colors

• White or Sandstone vinyl (interior/exterior)

BENEFITS

- The capacity to match exterior colors for unique project facades
- The ability to facilitate large sizes for taller and wider window openings

PERFORMANCE

♦ Structural & Thermal (test reports or thermal simulations available upon request)

Model	Casement
NAFS Rating	R-40
Structural Load P.S.F.	60.15
Air at 50 MPH (cfm/ft²)	0.01
Water (No Penetration) P.S.F.	6.06
U-Value (ranges based on multiple Low-E/Argon combinations)	0.23-0.27
SHGC (ranges based on multiple Low-E/Argon combinations)	0.12-0.43

Window test size: 24" × 60"

08/2022 - V4

Operating Force: 1.2 lbf (Initiate motion), 2.5 lbf (Latches)

OPTIONS

♦ Available Configurations

• Project-out casement

♦ Muntin Choices

• Internal or simulated divided lites available

♦ Hardware

- Egress hardware
- Limited travel hardware

♦ Nailing Fin

◊ Screen

- Extruded aluminum screen frame with aluminum wire mesh
- Extruded aluminum screen frame with sunscreen mesh
- Extruded aluminum screen frame with stainless steel 0.009" thickness mesh

♦ Glazing

- Multiple Low-E and argon glazing choices
- Capillary tubes
- Wide variety of glazing, tinting and thickness options

◊ Panning & Trim Choices

• Wide variety of panning, receptor and trim available

Mulling

• Wide variety of structural mulls

♦ Colors

- High-performance Textured Black laminate (interior/ exterior)
- High-performance Textured Black laminate (exterior only with White vinyl or Textured Black laminate interior)
- High-performance Textured Dark Bronze laminate (exterior only with White vinyl interior)
- Twelve painted exterior colors (with White or Sandstone vinyl interior)
- Unlimited custom painted exterior colors

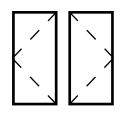
Our products are tested to the standards of and certified by some of the foremost organizations in the fenestration industry.











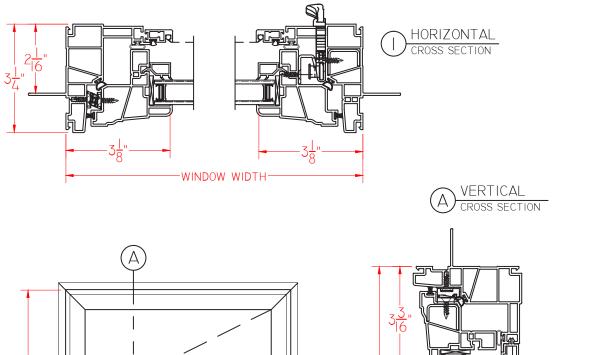
V200 Series 3 ¼" Frame Depth Casement

V200 CASEMENT

This document contains confidential and proprietary information intended for the private use of Quaker. © 2016 Quaker Window Products Co., INC. All rights reserved.

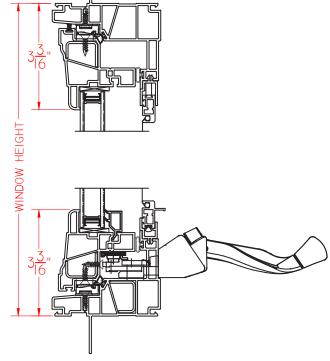
Quaker reserves the right to change any/all designs without notice. Due to periodic re-certification requirements,

result shown may vary.



ELEVATION SCALE 3/4" = 1'-0"

-WINDOW WIDTH-



SCALE 1:3

Our products are tested to the standards of and certified by some of the foremost organizations in the fenestration

WINDOW HEIGHT





